Technical Information Bulletin

Date:	
In hands date of project:	
Project name/Number:	
Name of distributor:	
Client #:	
Name of end user:	

ORDERING INFORMATION

Order code: 64752

Description: VELOCE4/MOD/13W/40K/45/BLK/STD

UPC: 69549647527

Case quantity: 1/4

LED MODULE PERFORMANCE DATA

Type: Veloce 4
Mounting: Recessed

Wattage (W):

Lens type: Clear glass Baffle colour: Black Beam angle (°): 45 Colour temperature (K)**: 4 000 Initial lumens (lm)*: 1 000 Initial lumens per watt (lm/W): 63 50 000 Average life in hours: CRI: 90 CBCP: 1 756 Glare rating: 17

Traditional equivalent: 20W Metal Halide / 26W PL

IP rating: IP40 Dimmer type: 0-10V

Ambient operating temperatures: -20°C / -4°F to 40°C / 104°F

THD (%): 20
Power factor: 0.9
Frequency (HZ): 50/60

*Initial lumens range: +/- 5 % **Typical colour temperature range: +/- 5 %













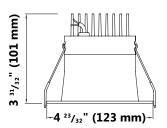






Dia. 4 23/32" (123 mm) Height 3 31/32" (101 mm)

TECHNICAL DRAWINGS





Cutting diameter $3^{17}/_{32}$ " to $4^{11}/_{4}$ " (90 mm to 108 mm)

Suitable for double drywall of maximum 1-inch thickness

CAN ICES-005 (B) - This lighting equipment complies with Canadian standard ICES-005 for use in residential applications.

The attached data is provided to assist users in making lighting decisions based on various assumptions, factors and methods. Resources and efforts have been put in place to account for the data and the development of this tool however STANDARD does not warrant or guarantee that the results obtained will be accurate under actual use conditions. A lighting layout is recommend to ensure the proper light levels are attained to satisfy the demand of the application.



ORDERING INFORMATION

Order code: 64752

Description: VELOCE4/MOD/13W/40K/45/BLK/STD

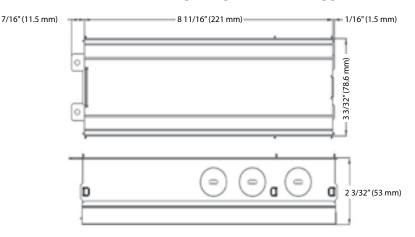
UPC: 69549647527

Case quantity: 1/4

DRIVER PERFORMANCE DATA

System watts (W): 16
Maximum load (W): 18
Input voltage (VAC): 120-277
Output voltage (V): 30-42
Input current (Ma): 350

DRIVER TECHNICAL DRAWINGS



COMPATIBLE DIMMER LIST

Brand Model
Leviton: IPL710-DL
Lutron: NFTV, NTFTV

*NOTE: Although this product is compatible with most common 0-10 V type dimmers, dimming performance varies from dimmer to dimmer. Dimmer settings (for dimmers with brightness range adjustments) and the number of LED modules installed on the circuit can affect dimming performance. Some dimmers have produced a reduced dimming range or exhibit a start-up flash.

COMPATIBLE CONTROLER

STANDARD: 61989

WARNINGS

- This device is not intended for use with emergency fixtures or emergency exit lights.
- Installation and maintenance must be performed by licensed electricians only.
- To avoid risk of electric shock, make sure to turn off main power switch prior to installation or maintenance.
- Do not open no user serviceable parts inside.
- Must be installed in compliance with Canadian Electrical Code in Canada or National Electrical Code (NEC) in the US.
- Make sure input voltage and frequency are compatible with the fixture. Check installation guide for power requirements prior to installation.

WARNING - Risk of electric shock.

The attached data is provided to assist users in making lighting decisions based on various assumptions, factors and methods. Resources and efforts have been put in place to account for the data and the development of this tool however STANDARD does not warrant or guarantee that the results obtained will be accurate under actual use conditions. A lighting layout is recommend to ensure the proper light levels are attained to satisfy the demand of the application.

Data is based upon tests performed in a controlled environment and representative of relative performance. Actual performance can vary depending on operating conditions. Specifications are subject to change without notice.



ORDERING INFORMATION

Order code: 64752

Description: VELOCE4/MOD/13W/40K/45/BLK/STD

UPC: 69549647527

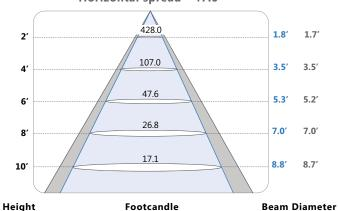
Case quantity: 1/4

PHOTOMETRICS - COEFFICIENTS OF UTILIZATION (ZONAL CAVITY METHOD)*

											Effective Floor Cavity Reflectance: 20%						20%	
RCC %:		8	0			7	0			<i>50</i>			<i>30</i>			10		0
RW %:	<u>70</u>	<u>50</u>	<u>30</u>	0	<u>70</u>	<u>50</u>	<u>30</u>	0	<u>50</u>	<u>30</u>	<u>20</u>	<u>50</u>	<u>30</u>	<u>20</u>	<u>50</u>	<u>30</u>	<u>20</u>	0
RCR: 0	1.19	1.19	1.19	1.19	1.16	1.16	1.16	1.00	1.11	1.11	1.11	1.06	1.06	1.06	1.02	1.02	1.02	1.00
1	1.14	1.11	1.09	1.07	1.11	1.09	1.07	.94	1.05	1.03	1.02	1.01	1.00	.99	.98	.97	.96	.94
2	1.08	1.04	1.00	.97	1.06	1.02	.99	.89	.99	.96	.94	.96	.94	.92	.93	.91	.90	.88
3	1.03	.97	.93	.89	1.01	.96	.92	.83	.93	.90	.87	.91	.88	.85	.89	.86	.84	.82
4	.98	.91	.86	.82	.97	.90	.85	.78	.88	.84	.81	.86	.83	.80	.84	.81	.79	.77
5	.94	.86	.80	.76	.92	.85	.80	.74	.83	.79	.75	.82	.78	.75	.80	.77	.74	.73
6	.90	.81	.75	.71	.88	.80	.75	.69	.79	.74	.71	.77	.73	.70	.76	.73	.70	.68
7	.85	.77	.71	.67	.84	.76	.71	.66	.75	.70	.66	.74	.69	.66	.72	.69	.66	.64
8	.82	.73	.67	.63	.80	.72	.67	.62	.71	.66	.63	.70	.66	.62	.69	.65	.62	.61
9				.59	1				.67							.62	.59	.58
10	.75	.65	.60	.56	.74	.65	.60	.56	.64	.59	.56	.63	.59	.56	.63	.59	.56	.55

PHOTOMETRICS - BEAM SPREAD*

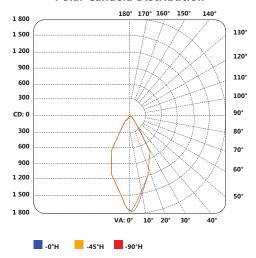




Description

PHOTOMETRICS - CANDELA DISTRIBUTION*

Polar Candela Distribution



Drico

Qty	Description	riice	
I accept the sp	pecifications of the luminaire configuration m	nentioned above.	

Name:

Company:
Signature:
Date:

The attached data is provided to assist users in making lighting decisions based on various assumptions, factors and methods. Resources and efforts have been put in place to account for the data and the development of this tool however STANDARD does not warrant or guarantee that the results obtained will be accurate under actual use conditions. A lighting layout is recommend to ensure the proper light levels are attained to satisfy the demand of the application.

Data is based upon tests performed in a controlled environment and representative of relative performance. Actual performance can vary depending on operating conditions. Specifications are subject to change without notice.



^{*} complete IES files available on our website.